## Yields Around the World



US Treasury Yields 2y/10y/30y



Source:tradingview.com

#### Global Interest Rates in Perspective

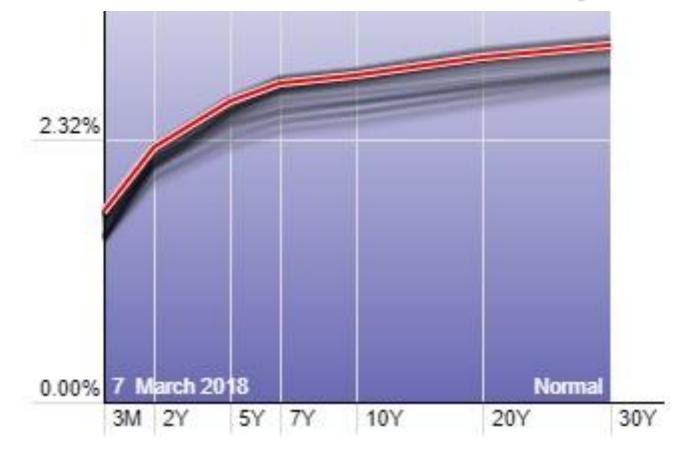
	National Debt (Trillions)	GDP (Trillions)	National Debt/GDP	10 Year Gov. Yield
United States	20.85	19.80	105%	2.86%
China	2.26*	11.23	20%	3.86%
Japan	12.28	4.90	251%	0.05%
Germany	2.26	3.47	65%	0.62%
United Kingdom	2.45	2.62	94%	1.47%
Italy	2.51	1.85	136%	1.90%
Canada	1.52	1.53	99%	2.21%

Source: usdebtclock.org

Source: tradingview.com



# US Yield Curve with 30 day shadow

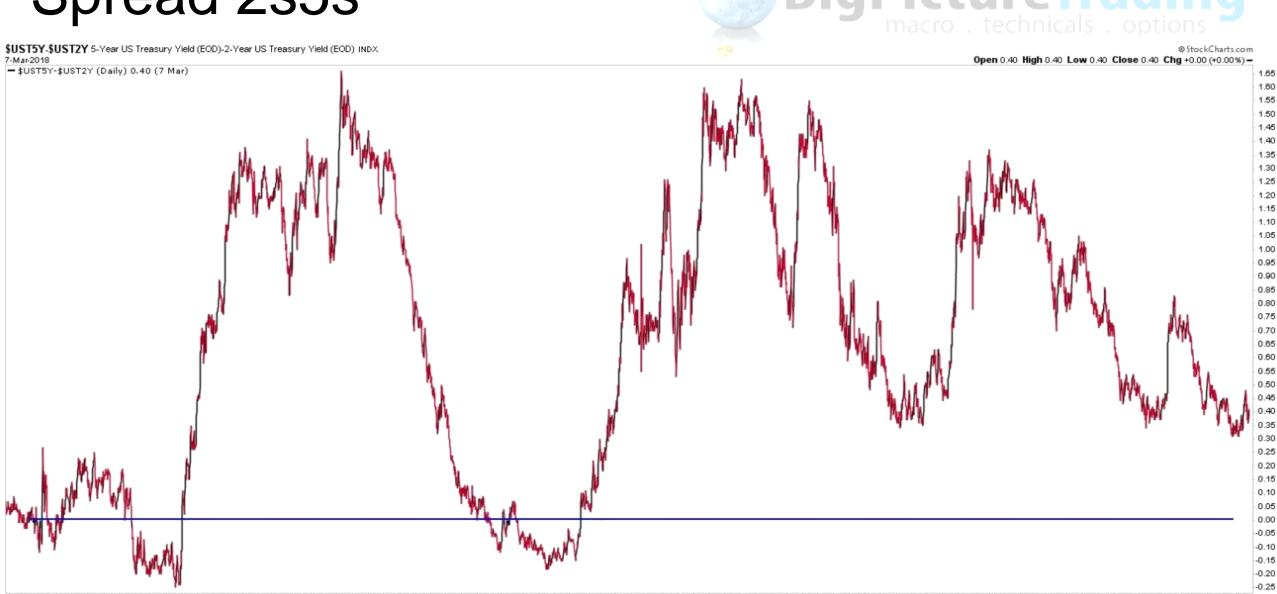




Source: stockcharts.com

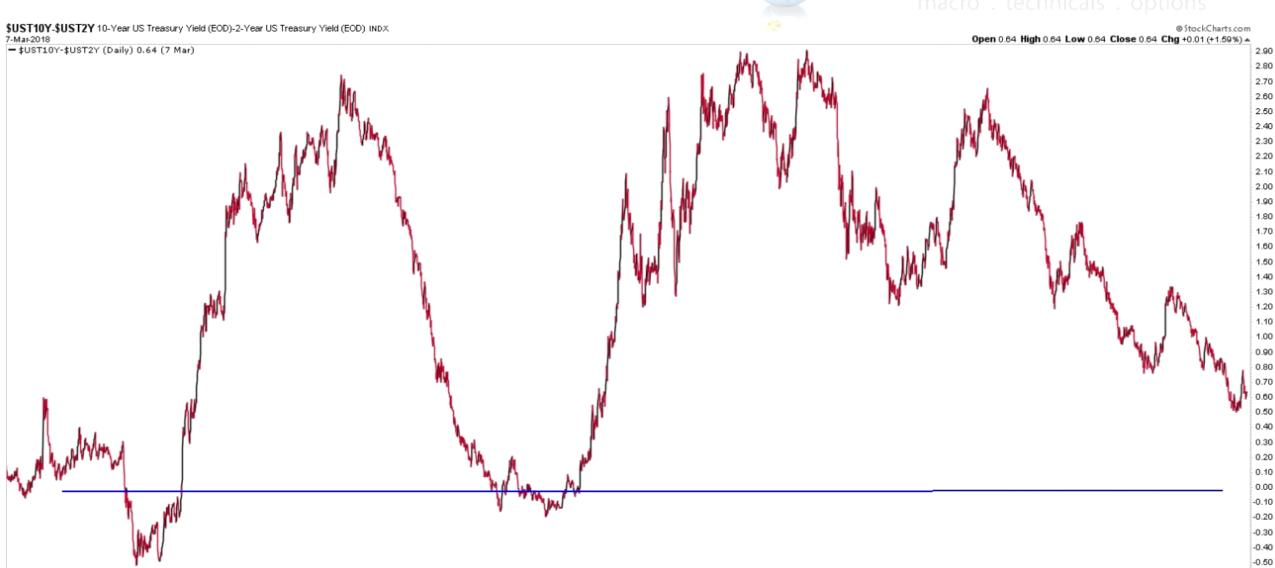
#### Spread 2s5s





## Spread 2s10s





#### Spread 10s30s

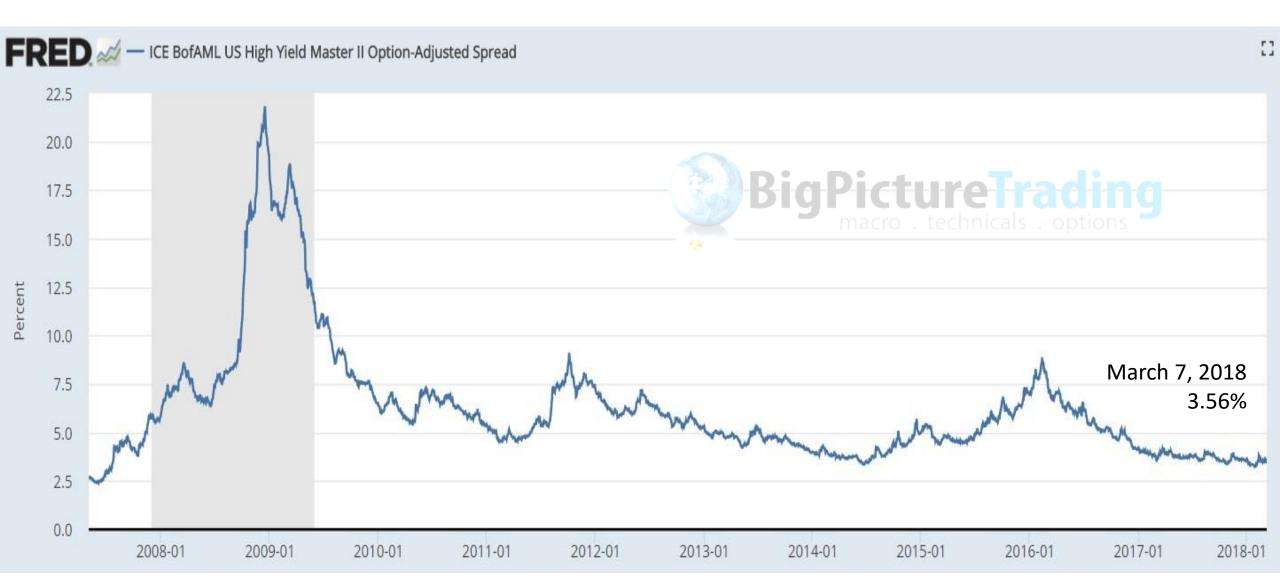




#### Spread – Investment Grade Corporate Bonds - Treasury



## Spread - High Yield Junk - Treasury



#### Retail Bond ETFs



## IEF – iShares 7-10 Treasury

Jun

Nov



Jun

# TLT – iShares 20+year Treasury



## LQD – iShares Investment Grade Corps



## HYG - High Yield Corporate Bonds



#### Flashback to Junk Bond Liquidity 2015



Third Avenue Locks Up Junk Fund Assets For 'Up To A Year,' Cites Thin Bond Liquidity

By Chris Dieterich . Dec. 10, 2015 8:32 p.m. ET



## EMB – Emerging Market Bonds



#### IHY - International High Yield Corporate Bonds



## 2 year Performance Treasury/IG/HY

