

Tour of the Charts Thursday April 9, 2020



Tracking the S&P500 2008-2009 Analog

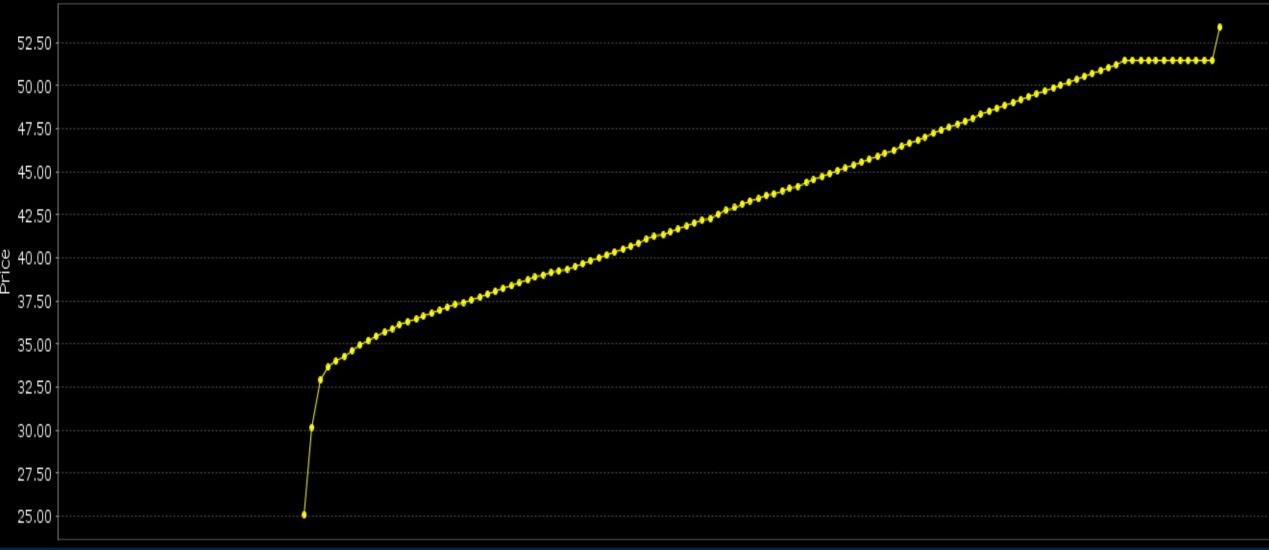
(NOT A FORECAST)



WTI Crude Oil – April 9, 2020



Deep Contango on the Oil Term Structure – April 9, 2020



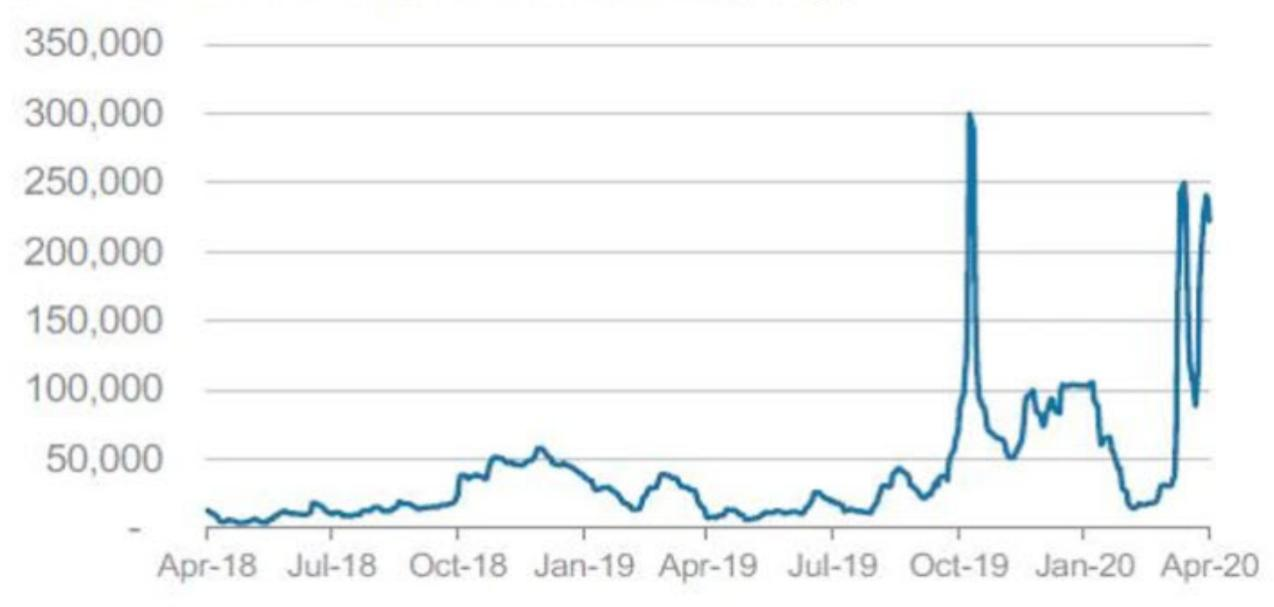


Crude Oil (August 2020 – May 2020) Spread

CLQ2020-CLK2020 · 1D · NYMEX -0.77 -0.10 (-14.93%)



Crude Tanker Rates Middle East to China (\$/day)



Source: Baltic Exchange, Morgan Stanley Research

Gold Futures April 9, 2020

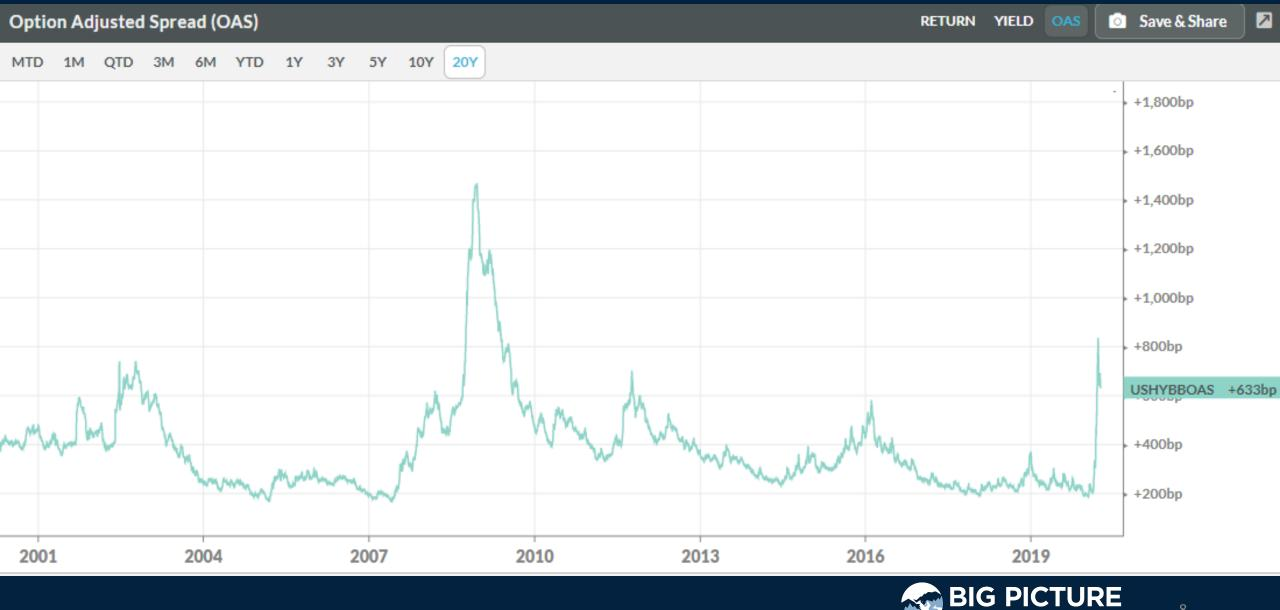
Gold Futures · 1D · COMEX 01680.5 H1746.4 L1676.5 C1746.1 +61.8 (+3.67%)



USD

Delayed

High Yield Credit Spreads - April 9, 2020



D

LIVE Trading session with Patrick Ceresna

Become a member today and join Patrick as he demonstrates asymmetric trades LIVE!

Friday April 17th at 10:00am ET

BECOME A MEMBER TODAY



Monthly Membership Includes:

- Daily "Macro Outlook" video
- Watch Patrick analyze and demonstrate trades LIVE during "Where's the Trade"
- Daily LIVE Q&A
- Weekly position summary
- Hours of FREE educational videos and bootcamps
- Access to members only LIVE webinars









Trade along with Patrick Become a Member Today

SIGN UP NOW!

Have questions? contact@bigpicturetrading.com

